Multilayer Ceramic Chip Capacitors

1 of 3 Creation Date : April 05, 2017 (GMT)

C1005CH1H070C050BA



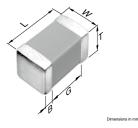






TDK item description C1005CH1H070CT****

Applications	Commercial Grade	
Feature	General General (Up to 50V)	
Series	C1005 [EIA 0402]	
Status	A Production (Not Recommended for New Design)	



Size		
Length(L)	1.00mm ±0.05mm	
Width(W)	0.50mm ±0.05mm	
Thickness(T)	0.50mm ±0.05mm	
Terminal Width(B)	0.10mm Min.	
Terminal Spacing(G)	0.30mm Min.	
Recommended Land Pattern (PA)	0.30mm to 0.50mm	
Recommended Land Pattern (PB)	0.35mm to 0.45mm	
Recommended Land Pattern (PC)	0.40mm to 0.60mm	

Electrical Characteristics		
Capacitance	7pF ±0.25pF	
Rated Voltage	50VDC	
Temperature Characteristic	CH(0±60ppm/°C)	
Q (Min.)	540	
Insulation Resistance (Min.)	10000ΜΩ	

Other	
Soldering Method	Reflow
AEC-Q200	No
Packing	Punched (Paper)Taping [180mm Reel]
Package Quantity	10000pcs

[!] Images are for reference only and show exemplary products. ! This PDF document was created based on the data listed on the TDK Corporation website.

[!] All specifications are subject to change without notice.

C1005CH1H070C050BA

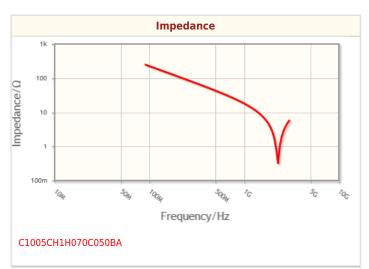


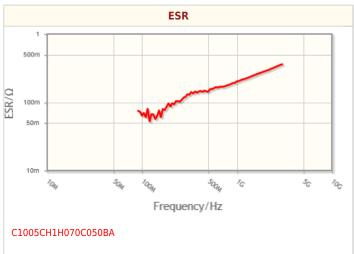


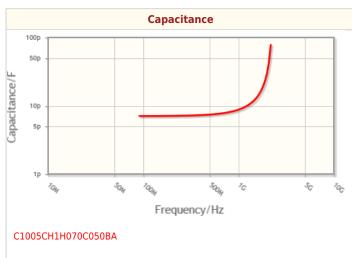


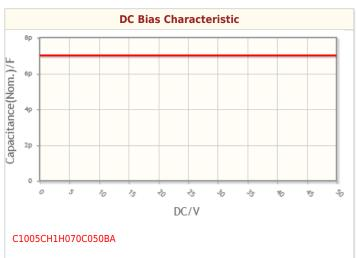


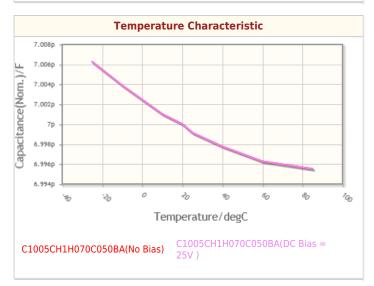
Characteristic Graphs(This is reference data, and does not guarantee the products characteristics.)











[!] Images are for reference only and show exemplary products.

[!] This PDF document was created based on the data listed on the TDK Corporation website.

[!] All specifications are subject to change without notice.

3 of 3 Creation Date : April 05, 2017 (GMT)

C1005CH1H070C050BA

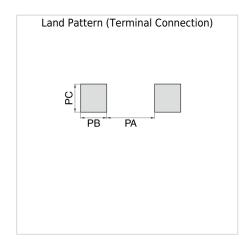








Associated Images



[!] Images are for reference only and show exemplary products. ! This PDF document was created based on the data listed on the TDK Corporation website.

[!] All specifications are subject to change without notice.